

# **Series ICKN-55**

#### **Technical details**

Connection Nominal size	G1/4, Namur 6 mm	THE THE STATE OF T
Temperature range	-30°C +80°C	KING OF THE PARTY
Medium	Filtered, oil-free and dried compressed air according to ISO 8573-1:2010, Class 7:2:4, instrument air, free of aggressive additives. Differing the pressure dew point must be at least 10°C below lowest occurring ambient temperature.	
Materials	Body: Al (anodized), seals: FKM , inner parts: Al, stainless steel and brass	
Protection	IP 65 according to EN 60529	

Electrically operated spool valve. The manual override is detent and is operated by screw driver. The location pin, screws and seals are included.

#### 3/2-way-valves

ICKN-55-310-HN-xxx 3/2-way, single solenoid, air spring return, NC



5/2- and 5/3-way-valves

ICKN-55-510-HN-xxx 5/2-way, single solenoid, air spring

return



ICKN-55-511-HN-xxx 5/2-way, single solenoid, mechanical

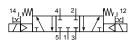
spring return



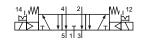
ICKN-55-311-HN-xxx 3/2-way, single solenoid, mechanical spring return, NC



ICKN-55-520-HN-xxx 5/2-way, double solenoid



ICKN-55-530-HN-xxx 5/3-way, center position closed



ICKN-55-533-HN-xxx 5/3-way, center position exhausted

#### **Electrical options**

Please complete: xxx = electrical option

Nominal Ivotage	Power consumption	Specifics	Plug connection*1	-xxx
24 V DC	4.2 W	Form B industrial norm		-F42

<sup>\*1</sup> Plug socket not included, suitable plug sockets see page 6-03.

6-01 Subject to change

# Series ICKN-55

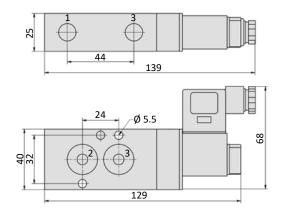


#### **Technical data**

Model-no.:	ICKN-55-310	ICKN-55-311	ICKN-55-510	ICKN-55-511	ICKN-55-520	ICKN-55-530	ICKN-55-533
Operating pressure (bar)	3 8	3 8	3 8	3 8	2 8	3 8	3 8
Pilot pressure (bar)	3 8	3 8	3 8	3 8	2 8	3 8	3 8
Flow rate (NI/min)	780	780	900	800	900	680	680
Response time (ms) at 6 bar	on: 16 off: 18	on: 13 off: 16	on: 16 off: 17	on: 16 off: 18	on: 14 off: 14	on: 14 off: 16	on: 14 off: 16
Weight (kg)	0.320	0.320	0.320	0.320	0.440	0.440	0.440

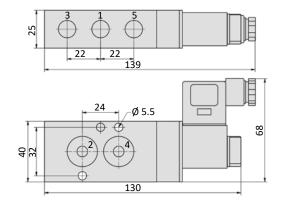
#### **Dimensions**

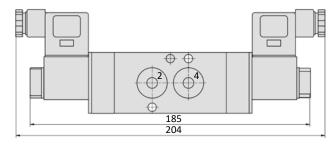
#### ICKN-55-31x-HN



#### ICKN-55-51x-HN

#### ICKN-55-520-HN, ICKN-55-53x-HN





1 = pressure inlet2,4 = outlets

3,5 = exhausts

Plug socket (not included in scope of delivery) can be repositioned by 180°. Solenoid coil can be repositioned.

#### **Accessories**



Plug sockets: page 6-14

6-02 Subject to change



## **Plug sockets**

#### Form B industrial norm

Overall width	22 mm			
Contact distance	11 mm			
Contacts	2P + E			
Protection	IP 65 according to EN 60529 requires a flat gasket			
For use with series	ICK-09, ICK-10, KMX-09, KMX-10, ICKN-55, KNX-55			

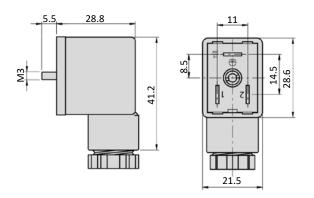


Model-no.:	28-ST-01	28-ST-04-112	28-ST-04-127	28-ST-06-112	28-ST-06-127	28-ST-06-K3-112*	28-ST-06-K3-127*
Voltage (AC/DC)	0 - 250 V	10 - 50 V	70 - 250 V	24 V	230 V	24 V	230 V
Status indicator	no	yes	yes	yes	yes	yes	yes
Protective circuit	no	no	no	yes (varistor)	yes (varistor)	yes (varistor)	yes (varistor)
Connecting cable	without	without	without	without	without	3 m	3 m
Wire cross section	max. 1.5 mm²	max. 1.5 mm²	max. 1.5 mm²	max. 1.5 mm²	max. 1.5 mm²	3 x 0.75 mm <sup>2</sup>	3 x 0.75 mm <sup>2</sup>
Ø Connecting cable	6 - 8 mm	6 - 8 mm					

<sup>\*</sup> These plug sockets are fitted with integrated flat gaskets.

#### **Dimensions**

#### Form B industrial norm



Subject to change 6-03

### **Solenoid coils**



#### Form B industrial norm

Overall width22 mmContact distance11 mmContacts2P + EProtectionIP 65 according to EN 60529 with connected plug socketDuty cycle100 %Temperature range\*-50°C ... +80°CVoltage tolerance± 10 %For use with seriesICK-09, ICK-10, KMX-09, KMX-10, ICKN-55, KNX-55

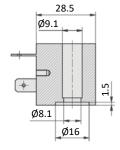


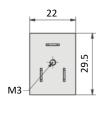
<sup>\*</sup> The max. applicable operating temperature, depends on the temperature specification of the used valve.

Model-no.:	23-SP-011-1-712		
Voltage	24 V DC		
Power consumption DC	4.2 W		
Power consumption AC	-		
Specifics	enhanced humidity resistance		

#### **Dimensions**

#### Form B industrial norm





6-04 Subject to change